# Q1 Mental Health Performance Dashboard - CYF

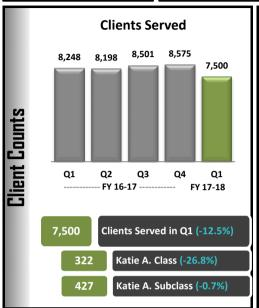





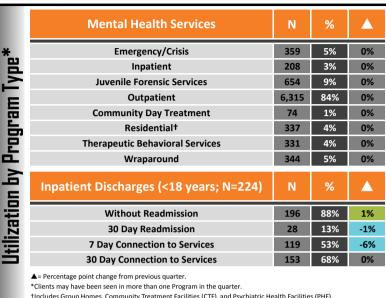
FY 2017-18

## County of San Diego Behavioral Health Services

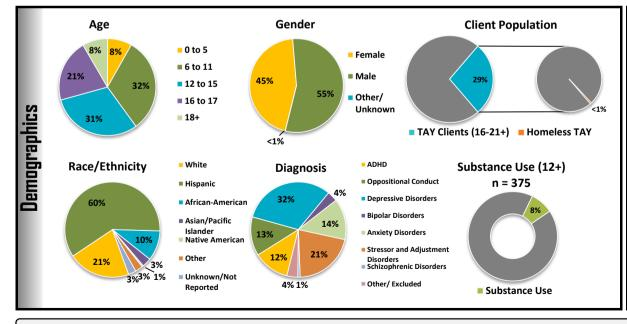
## Children, Youth & Families

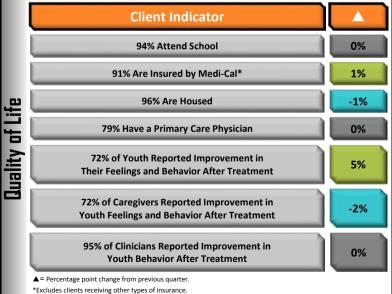






†Includes Group Homes, Community Treatment Facilities (CTF), and Psychiatric Health Facilities (PHF).





BHS Performance Dashboard Report | Source: HSRC & CASRC CYFBHS Data Sources: 1) CCBH 10/2017 2) DES: CAMS and CFARS 10/2017 3) SDBHS: Q1 FY 2017-18 Access Time Analysis - CYF Data Source (ages 0-17): OPTUM: Q1 FY 2017-18 Client Services After Psychiatric Hospital Discharge Report

Report Date: 12/12/2017

## Q1 Mental Health Performance Dashboard - ADA

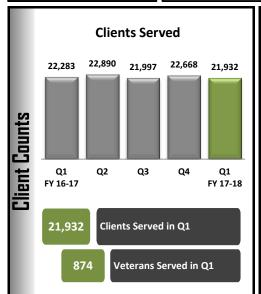


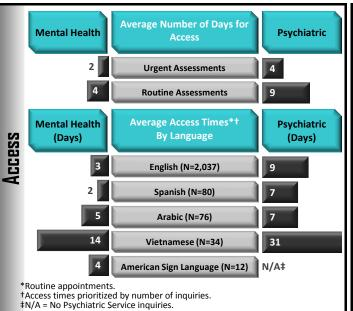


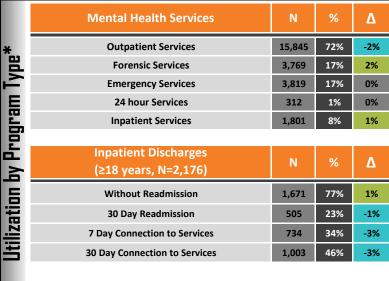
FY 2017-18

## County of San Diego Behavioral Health Services

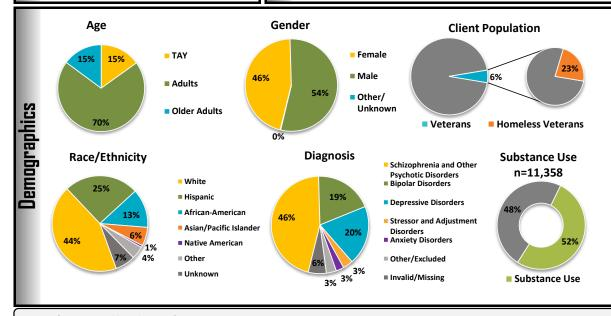
### **Adult and Older Adult**

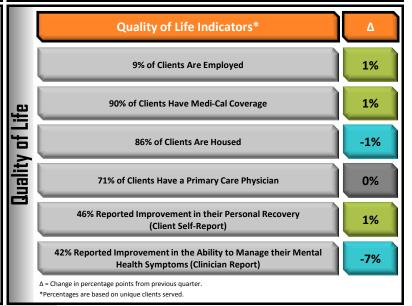






- $\Delta$  = Change in percentage points from previous quarter.
- \*Clients may have been seen in more than one program in the quarter.





BHS Performance Dashboard Report | Source: HSRC

AOABHS Data Sources: 1) CCBH 10/2017; 2) mHOMS: IMR and SATS-R 10/2017; 3) SDBHS: Q1, FY 2017-18 Access Time Analysis - AOA Data Source (ages 18+): OPTUM: Q1, FY 2017-18 Client Services After Psychiatric Hospital Discharge Report

Report Date: 12/12/2017