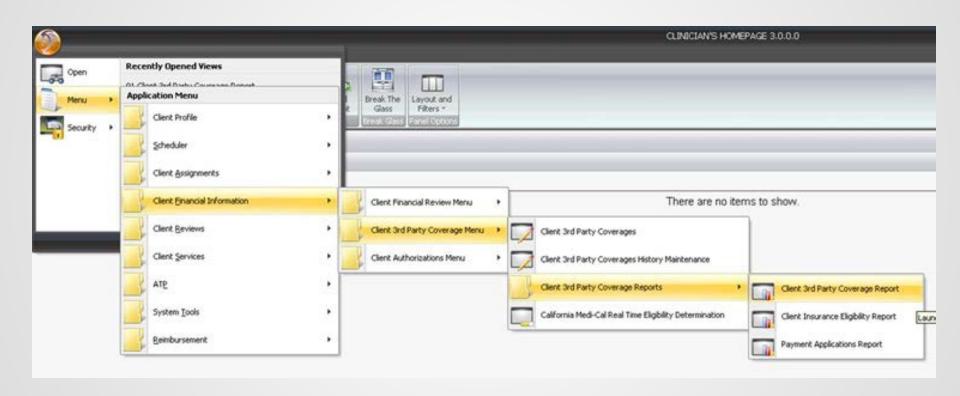
3rd Party Coverage Report

County of San Diego

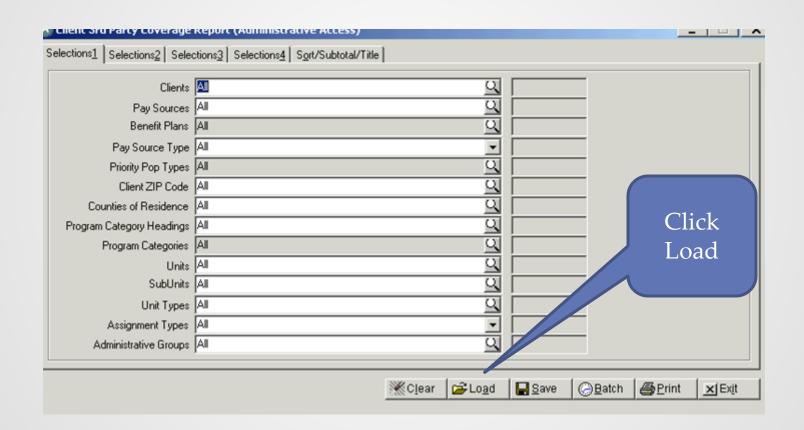
What does this report tell me?

- This report can only show what has been entered by a person or uploaded and matched via MMEF.
- It tells me what clients have insurance policies inserted in Anasazi- 3rd Party Coverage.
- It tells me who the insurances are for each client.
- It tells me if an insurance has been terminated.
- It can also show some data entry errors.

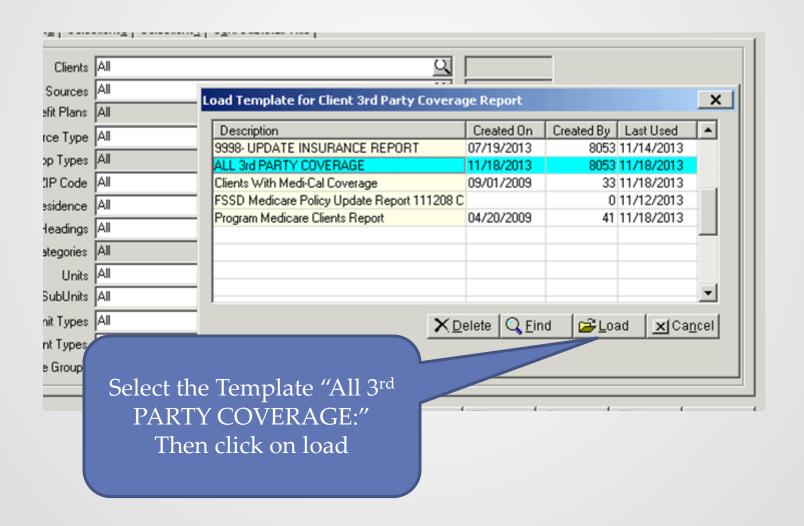
Where do I start?



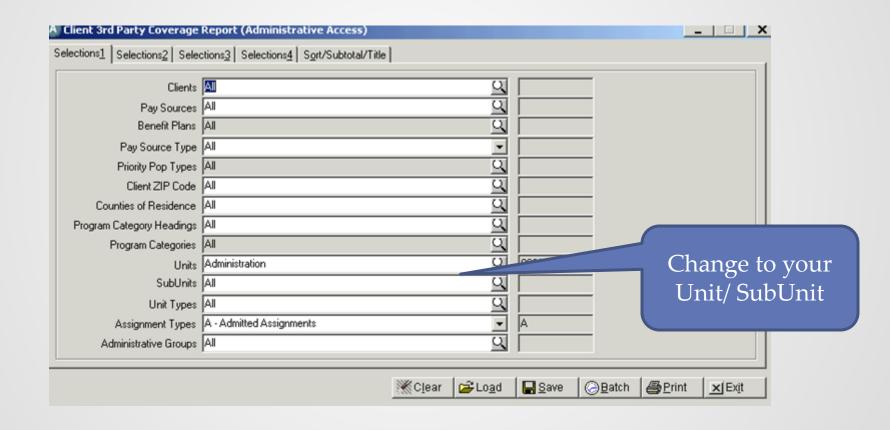
Load template



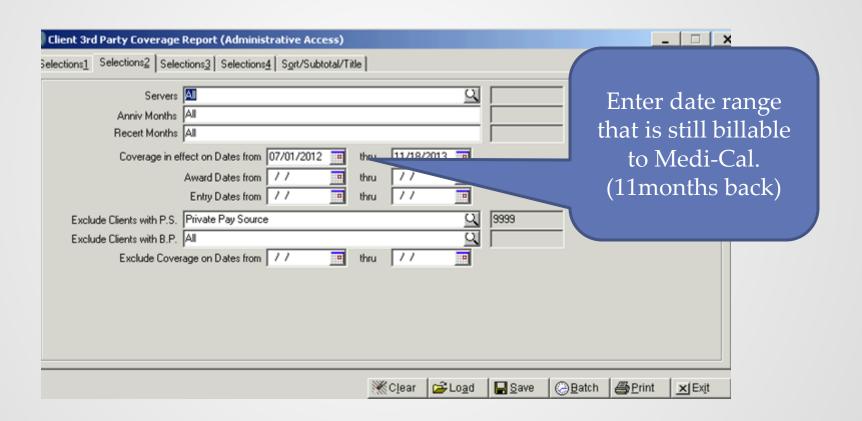
Choose the template for you



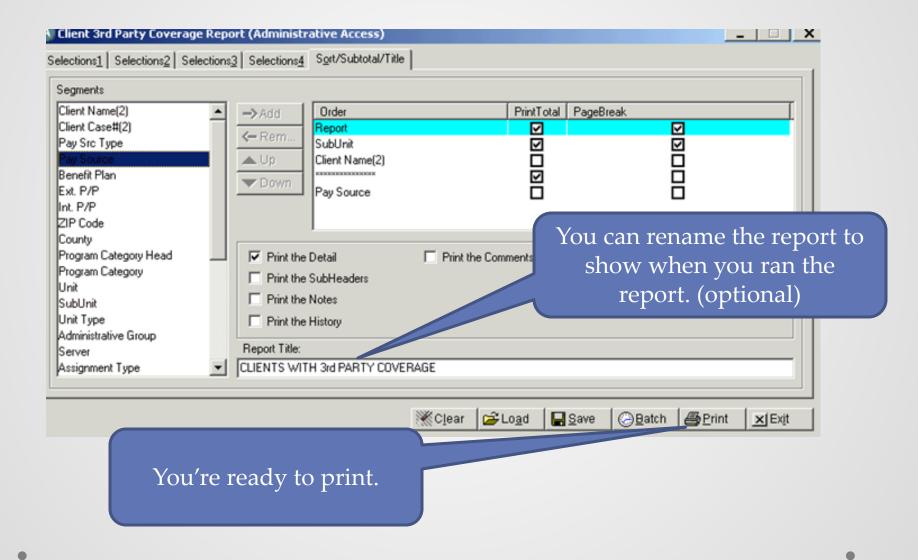
Tailor your report to your program. Tab 1



Tab2. Set your time frame



Go to Sort/Subtotal/Title Tab.



Print- OK

	Print Destination
Order Report SubUnit Client Name(2) ************************************	© Screen © Default Printer © Other Printer © VPE File (.VPE) © Text File © CSV File
Print the Detail Print the SubHeaders Print the Notes Print the History	File Name: Use Local Sort Directory OK Cancel
ort Title:	

Your Report

Client 3rd Party Coverage Report

Page: 2

Date : 11/18/2013

SAN DIEGO COUNTY MENTAL HEALTH

CLIENTS WITH 3rd PARTY COVERAGE

SubUnit: 8 0/8 1

*** SELECTIONS ***

Unit Selection: 8 0

Assignment Type Selection: A Admitted Assignments
Coverage which was Open (in effect): 07/01/2013 thru: 11/18/2013
Exclude Clients with coverage with P.S.: 9999 Private Pay Source
Only Open Clients are included.

Primary Assignments Only

Report : AZ151RA

Staff	: MINEMAI	IN, RANDY (00037)									Time : 11:09
	Assignment						Insurance					CoPay
C	ase # Client	Unit SUnt	Server P PaySrc/B	3Plan	Policy	#	Group#	Award	Start	Expire	Rel QMOKCTp	Amount Max BedRte
	Client Name:	200 8 C	, N							_		ĺ
20	3 <u>C</u> , D	8 0 8 1	9 7 6 100	MEDI-CAL	94	5E			03/01/2009		ии у ии	И
	Client Name:	200 3 C	, D									1
20	3 C -C	8 0 8 1	8 5 6 100	MEDI-CAL	91	0D			11/01/2010		ии у ии	И
20	3 C -C	8 0 8 1	8 5 2 1442 27	726 KAISER FOUND/Parent	00	75			06/29/2010		S NN Y NN	И
20	3 <u>C</u> '-C	8 0 8 1	8 5 1 9998	1 UPDATE INSUR/Standar	С	OTHER			07/01/2013		РИИИИИ	И
	Client Name:	20 3 C	-C , A									3
10	9 D, V		7 0 6 100	MEDI-CAL	90	1E			03/01/2009		ии ү ии	И
		10 9 D	, W									1
10	3 E , L		7 0 6 100	MEDI-CAL	97	2D			06/01/2013		ИИ У ИИ	И
20	Client Name:	10 3 E 8 0 8 1	, L 7 0 6 100	MEDI-CAL	98	1E			07/01/2008		иичии	1 N
	Client Name:	20 6 F	, J									1
10	5 G , C	8 0 8 1	3 9 6 100	MEDI-CAL	94	3D			06/01/2010		ИИ У ИИ	И
	Client Name:	10 5 G	, C									i
10	1 G , M		1 5 6 100	MEDI-CAL	99	6D			10/01/2008		ии ү ии	И
20	Client Name:	10 1 G 8 0 8 1	, M	MEDICAL	0.5	415			02/01/2012		иичии	1
20	20 G , Client Name:	20 20 G	3 9 6 100 ,D	MEDI-CAL	95	4E			02/01/2012		11 11 11 11 11	N 1

When to Use this Report?

- This report alerts you of your client's Health Plan coverage prior to billing.
- It allows you to cross check the validity of Pay Sources/Benefit Plans per client to avoid claim denials.
- It allows you to identify where your services should be billing to first.
- You can use this report as a reference when working on your other billing-related reports.